Variations on the infaunal polychaetes due to bottom trawling along the inshore waters of Kerala (south-west coast of India)

Joice V. Thomas, C. Sreedevi & B. Madhusoodana Kurup*

School of Industrial Fisheries, Cochin University of Science and Technology, Fine Arts Avenue, Kochi-682 016, Kerala, India

*[E- mail: madhukurup@hotmail.com]

Received 1 June 2005, revised 26 April 2006

Variations of the infaunal polychates populations due to bottom trawling were studied during December 2000 to November 2002 at depth ranging from 0-50 m along Cochin-Munambam area (Kerala, long.76°10' 94" to 75° 56' and lat. $9^{0}58'$ to $10^{0}10'$), in the southwest coast of India. Infaunal polychaetes from the sediment samples were collected both before and after experimental trawling in order to assess the variations on their abundance (no.m⁻²), biomass (g.m⁻²) and diversity due to bottom trawling. Highest variations in polychaetes were recorded at station 9 in May 2002 where polychaete abundance increased to 20710 no.m⁻² after trawling from 2787 no.m⁻² before trawling. Biomass showed highest variations at station 3 in December 2000 where biomass increased from 7.16 g.m⁻² recorded before trawling to 34.53 g.m⁻² in the samples collected after trawling. Multivariate community analysis carried out based on both species abundance and biomass of polychaetes also confirm the wide variations in the similarities of the stations comparing both before and after trawling

[Key words: Bottom trawling, inshore waters, polychaetes, infaunal polychaetes, trawling, Kerala]

Introduction

Fishing has a great role in bringing about changes in the marine ecosystem by way of removal of the fish and benthic communities thereby causing harmful environmental effects ^{1,2}. Among the various fishing practices employed in the fisheries sector on a global basis, bottom trawling/dredging are the most destructive fishing methods³. During bottom trawling, a variety of fishes and other invertebrates are caught in the trawl net. After separating the economically important fin and shellfishes from the catch, the remaining part is thrown back to the sea as "discards" of which most of them will not survive. Besides, a significant fraction of infauna which live inside the sediments are destroyed as a result of direct contact with the gear or exposure to predators ⁴.

Though many studies have been conducted for assessing the long-term and short-term impacts of bottom trawling around the globe ⁵⁻⁷ no concerted attempt has been made in Indian waters. In the wake of large-scale commercial exploitation of prawn resources, the demand for more efficient trawl gear increased considerably in the Indian waters, which

resulted in the introduction of otter trawls in early 60's. In Kerala, (south-west coast of India), bottom trawling is the major fishing activity with about 4950 bottom trawlers engaged in the daily fishing operations. Kerala, well known for its fishery resources, is now facing the problem of excessive fishing pressures due to the inordinate proliferation of the bottom trawlers⁸. This study was made on the immediate effect of bottom trawling on the infaunal communities in the inshore waters of southwest coast of India.

Materials and Methods

The region along the coastline encompassing Cochin and Munambam was selected for conducting bottom trawling experiment (Fig.1). A commercial trawler (*Lawrence* of 45 ft OAL) was used to carry out the experimental trawling. The study area was divided into five depth zones 0-10, 11-20, 21-30, 31-40 and 41-50 m, with two stations in each zone. Thus a total of 10 stations were fixed, (viz S1, S2, S3,.....S10). Trawling was done more or less at the mid depth of these zones, at 5, 15, 25, 35 and 45 m. The samples collected from these stations after trawling, have been designated as A1, A2, A3,A10. However, no stations could be treated as control in this region as incessant commercial

^{*}Corresponding author

Tel.: 91-0484 2351029,

Fax.: 91-0484 2351029

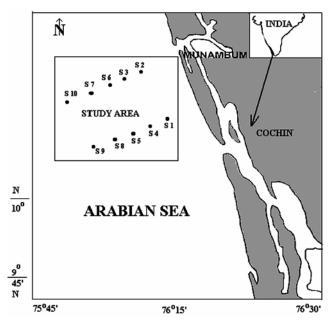


Fig. 1-Location map of the study area

trawling operations were in vogue at all the depth zones, even at the shallow coastal waters of < 5 m depth.

Experimental trawling was carried out from December 2000 to November 2002, using standard fishing equipments. The stations were sampled at bimonthly intervals giving uniform representation to premonsoon, monsoon and postmonsoon seasons. Trawling operations were also conducted during the period just prior to the lifting of ban on bottom trawling imposed along the Kerala coast during southwest monsoon (in July 2001 and 2002). Sediment samples from each station were collected in duplicate using a van Veen grab of area 0.1m². The trawler was then propelled for 30 minutes and experimental trawling was carried out along the same corridor propelling back for one hour through the same corridor. The net was then hauled in after passing the station and the vessel was maneuvered back to the station at the original position in the same depth zones within 5 minutes where the samples had previously been collected, with the help of the GPS. Thereafter, the fishing vessel proceeded to the next station and the above strategy was repeated at all the ten stations from 0-50 m depth.

Mud samples were sieved through 0.5 mm aperture screen and the animals retained in it categorized as macrofauna were carefully removed and preserved in 4 % neutralized formalin for subsequent identification. Polychaetes were identified following standard identification keys9-11. Numerical abundance and wet weight were used as the basis of faunal evaluation in this study. The PRIMER statistical software was used to perform multivariate analysis on the community data¹². Bray-curtis similarity index was calculated on fourth root transformed data and the resulting similarity matrics were then used to perform nonmetric multidimensional scaling (MDS) with differences between the treatments (before and after trawling) tested by one way $ANOSIM^{13}$. The SIMPER analysis was used to establish which taxa contributed most to either the similarity or dissimilarity between groupings of data¹⁸. Shannon Wiener diversity index was also calculated using PRIMER software¹⁴.

Results

Polychaetes emerged as the numerically dominant taxa, in almost all seasons and depths and this group was chosen to comprehend the impact of trawling on infauna. Polychaetes showed a preference for sandy areas (> 40 m depth) and exhibited high abundance in this zone with an average of 2500 no.m⁻² per stations, while silty and clayey regions (0 - 40 m) harbored the lowest abundance of polychaetes (average 1000 no.m⁻²/stations). About 80 genera of polychaetes were identified among these Ancistrosyllis parva, Cossura costa, Prionospio pinnata, Sternaspis scutata, Lumbrineries latrieilli, Magelona cinta, Nepthys dibranchi and Glycera longipinnii were most commonly occurring species in samples collected both before and after trawling samples (Table 1). Highest abundance and biomass was recorded during postmonsoon (Oct-Jan) period followed by premonsoon (Feb-May) and monsoon (Jun-Sep).

In the samples collected after trawling, the number of polychaetes was found to be high in almost all stations (Fig.2). Highest variation in the polychaete number was observed at station 9 in May 2002 when 20710 no. m⁻² were enumerated in the samples collected after trawling against 2787 no. m⁻² recorded before trawling. Biomass also showed similar variations at many stations. Highest variation was observed at station 3 in December 2000 with a biomass of 34.53 g m⁻² in the samples collected after trawling from 7.16 g. m⁻² recorded before trawling (Fig. 3). Non-metric multi-dimensional scaling (MDS) plots based on the polychaete abundance obtained before and after trawling showed that all stations before trawling (S1, S2, S3....S10) were distant from the corresponding after trawling (A1, A2,

					Statior	18				
C	Stn.1		Stn.2		Stn.3		Stn.4		Stn.5	
Species	B.T	A.T	B.T	A.T	B.T	A.T	B.T	A.T	B.T	A.T
Ancistrosyllis parva	12.5	33.3	9.2	28.3	11.7	16.7	33.3	36.7	71.7	19.2
Cirratulus dasylophius	2	13	1.7	8.3	10.0	6.7	8.3	1.7	3.3	6.7
Cossura costa	267.5	462.5	322.5	297.5	234.2	192.5	115.0	159.2	202.5	118.3
Euclymene sp.	16.7	12.5	9.2	13.3	8.3	10.8	5.0	6.7	13.3	11.7
Lumbrineries latrielli	411.0	740.8	290.0	592.5	377.5	151.7	377.5	230.0	175.0	168.3
Magelona cincta	211.7	343.3	293.3	694.2	492.5	2480.8	490.0	8.3	388.3	8.3
Nephtys dibrachii	10.8	18.3	11.7	19.2	11.7	10.0	16.7	20.0	17.5	15.0
Nereis sp.	1.7	1.7	3.3	5.0	4.2	1.7	4.2	0.0	10.8	5.0
Notomastus aberans	11.7	10.8	3.3	5.0	6.7	1.7	3.3	8.3	10.0	1.7
Prionospio sp.	21.7	18.3	10.0	28.3	24.2	23.3	20.8	17.5	20.8	34.2
Sternapsis scutata	119.2	101.7	63.3	86.7	107.5	46.7	66.7	107.5	105.8	125.0
	Stn.6 Stn.7 Stn.8 Stn.9 Stn.10							10		
Species										
	B.T	A.T	B.T	A.T	B.T	A.T	B.T	A.T	B.T	A.T
Ancistrosyllis parva	30.0	25.0	44.2	54.2	44.2	55.0	135.0	100.0	126.7	130
Cirratulus dasylophius	1.7	11.7	26.7	54.2	43.3	30.0	11.7	25.8	18.3	39.2
Cossura costa	260.8	208.3	14.2	52.5	26.7	79.2	13.3	35.8	16.7	20.8
Euclymene sp.	8.3	1.7	15.0	20.8	5.0	19.2	10.0	3.3	6.7	5
Lumbrineries latrielli	156.7	154.2	180.0	65.8	123.3	73.3	95.0	70.8	94.2	102.5
Magelona cincta	346.7	71.7	219.2	577.5	71.7	894.2	1832.3	2961.7	2085.0	3153
Nephtys dibrachii	14.2	22.5	3.3	4.2	5.0	10.0	18.3	12.5	20.0	11.7
Nereis sp.	7.5	1.7	60.0	25.0	20.0	31.7	11.7	35.0	17.5	30
Notomastus aberans	6.7	10.0	5.0	5.8	10.0	1.7	1.7	0.0	0.0	3.3
Prionospio sp.	19.2	25.8	89.2	108.3	108.3	190.8	44.2	336.7	25.0	359.2
Sternapsis scutata	109.2	104.2	18.3	23.3	14.2	21.7	13.3	20.0	10.0	15

Table 1—Average abundance of major species obtained before and after trawling at stations 1 to 10 during the study (B.T. = Before trawling, A.T. = After trawling)

A3....A10) stations, thus manifesting vide variations of polychaetes due to trawling (Fig. 4). MDS plots based on the polychaete biomass resembled that of abundance, with before trawling stations located at the same depth located closer in the plot. Figure 5 depicts the polychaete biomass at all stations both before (S1, S2, S3....S10) and after trawling (A1, A2, A3....A10) showing a clear cut variation in the polychaete biomass after trawling. The "Euclidean distance" between the same stations after trawling was much more than that seen before trawling. Two way ANOSIM revealed significant differences within stations (R=0.216,P<0.001) but significant difference could not be seen between treatments (R=0.008, P>0.001). Results of the community analysis using the SIMPER routine indicates that the taxa such as Lumbrineiries, Magelonidae, Ancistrosyllis, Cossura, Sternapsis contributed much to the dissimilarity between the samples collected before and after trawling.

Diversity indices based on the polychaete abundance was carried out using Shannon's diversity index (H') which varied between 1.04–1.56 in the samples collected before trawling. Highest diversity was noticed at station 8 and lowest at station 10. After trawling, the diversity (H') increased in majority of stations, which ranged between 1.00 and 1.67 with the highest and lowest at station 7 and 9 respectively. Average diversity (H') calculated for all stations before trawling was 1.25, which increased to 1.32 after trawling. Stations 1, 4, 6, 7,8 and 10 showed higher diversity after trawling when compared to that recorded before trawling (Fig. 6). However, statistically these variations were insignificant (P > 0.01)(Table 2).

Discussion

The results of the study revealed that bottom trawling inflicted irreversible and irreparable damages to the infaunal macrobenthos due to exposure from

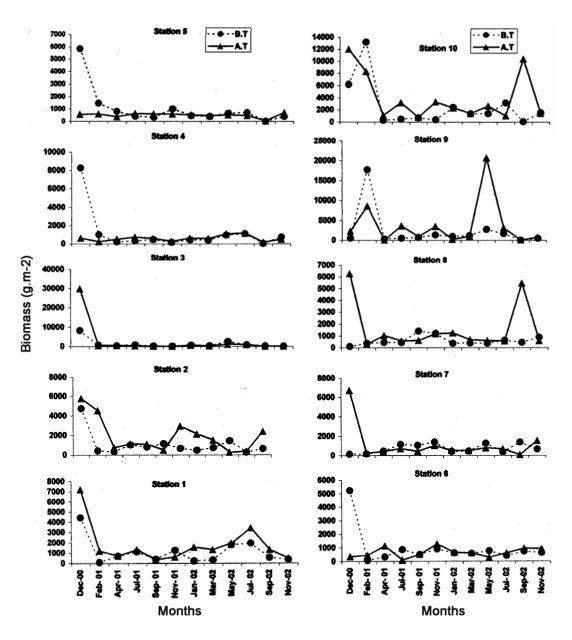


Fig. 2—Variations in the polychaete abundance at the study area before and after trawling during December 2000 to November 2002 (B.T.=Before trawling, A.T.=After trawling)

their tubicolous habitation. Polychaetes were adjudged to evaluate the effect of bottom trawling since it represents the mainstay in the infaunal community around the year. Dominance of polychaetes in the infaunal macrofauna has been invariably reported along the shelf waters of India^{15,16}. Environmental parameters and sediment stability have major roles in the availability and abundance of the macrobenthos¹⁷, among this, sediment grain size and water movements are the most important¹⁸. High abundance of polychaetes in the sandy stations observed in this study also corroborate to the earlier findings¹⁹. The distribution and abundance of these species may be due to their continuous breeding habits²⁰.

In the present study, the number and biomass of the polychaetes increased in the samples collected immediately after trawling and this may be attributed to their exposure due to the removal of top sediment layer associated with the settlement of dispersed organisms after trawling. The infaunal polychaetes especially Lumbrineiries, Magelonidae, Ancistrosyllis,

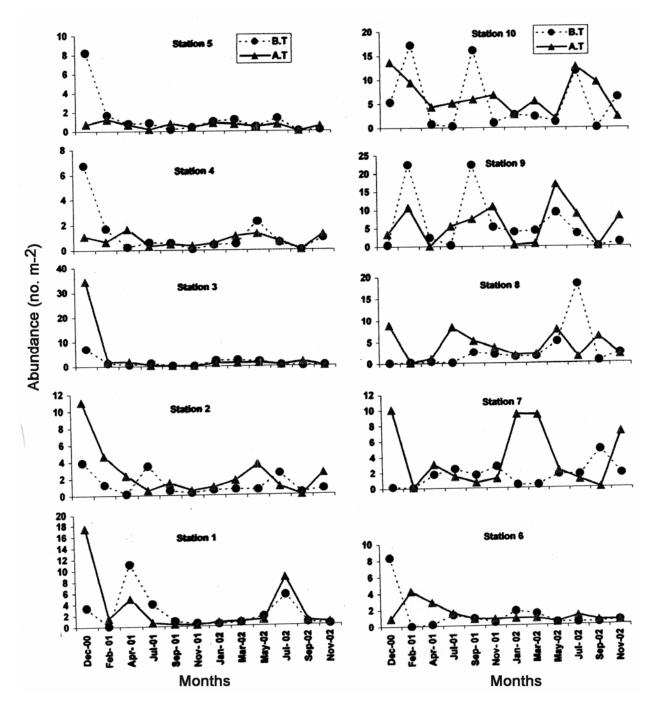


Fig. 3—Variations in the polychaete biomass at the study area before and after trawling during December 2000 to November 2002 (B.T.= Before trawling, A.T. = After trawling)

Table 2-Results of one-way anova on shannon's diversity on polychaete abundance (mean) before and after trawling										
Source of Variation	SS	df	MS	F	P-value	F crit				
Between Groups	0.00857	1	0.0086	0.2442	0.62718	4.41386				
Within Groups	0.63178	18	0.0351							
Total	0.64035	19								

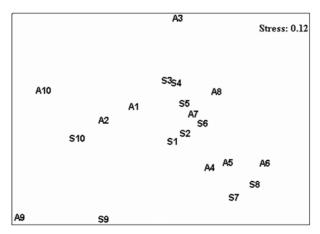


Fig. 4—MDS ordination plot of comparison of polychaete abundance at stations sampled before and after trawling during December 2000 to November 2002. (S1, S2, S3...S10 = Stations before trawling; A1, A2, A3...A10 = Stations after trawling)

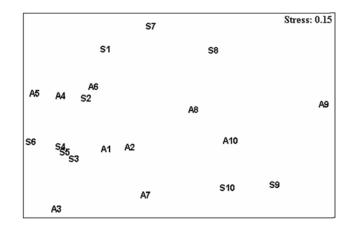


Fig. 5—MDS ordination plot of comparison of polychaete biomass at stations sampled before and after trawling during December 2000 to November 2002 (S1, S2, S3...S10 = Stations before trawling; A1, A2, A3...A10 = Stations after trawling)

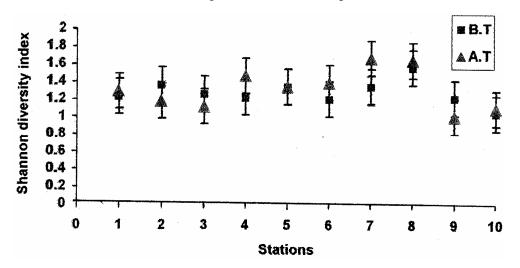


Fig. 6—Shannon diversity (Mean abundance) of polychaetes before and after trawling at stations 1 to 10 during December 2000 to November 2002 (B.T= Before trawling, A.T= After Trawling)

Cossura and Sternapsis were showed a perceptible increase after trawling due to their abundance on the top layer of 5-20 cm deep from the sediment surface. Many studies reported that bottom trawling caused damages to the infaunal communities. Polychaetes showed high abundance after beam trawling in the southern North Sea^{21,22}. Studies conducted in the stable sediments reported that otter boards and net penetrated into the sediments reduced the number of species and individuals drastically while dragging⁴. Most of the polychaetes observed throughout this study were of smaller in size and this is a clear indication of extreme disturbance imparted on the sediment. These organisms do not get an opportunity to grow into larger size due to the continuous disturbance caused to the sea bottom by way of regular trawling operations.

In the present study, highest abundance and biomass were recorded during post monsoon period followed by premonsoon and monsoon, which are corroborating with the earlier findings²³. However, a second peak was observed in July can be attributed to the ban imposed to the bottom trawling along Kerala coast. It would thus appear that the ban provided great respite to the polychaetes for their recoupment and regeneration on sea bottom and this fully justifying the fishing holidays for bottom trawlers. Heavy reduction of polychaetes observed during monsoon months after July may be due to high trawling pressure exerted immediately after the lifting of the ban period.

The results of the present study further revealed that bottom trawling brought about perceptible variations in the diversity of polychaetes with ostensible increase after trawling, though it is not statistically different and therefore firmly complement with that of the study conducted in a previously unfished sheltered area²⁴. Multivariate analysis based on the abundance and biomass of the polychaetes obtained during the study also confirm the variations, which took place in the polychaete community due to trawling. The wide distance between before and after trawling stations, in the MDS comparison indicated variations in the abundance and biomass of the polychaetes due to bottom trawling. Increase in the diversity of the polychaete abundance also manifests the amount of disturbance inflicted on these fragile organisms during bottom trawling. The variations in the benthic populations due to bottom trawling with significant increase in the total number of individuals, biomass and species abundance of polychaetes reported earlier equivocally confirmed that there is an increase in the polychaete species immediately after bottom trawling²⁵⁻²⁷. In the present study, the variations in the abundance and biomass noticed after trawling when compared to before trawling in many of the stations signify the fact that the relative abundance and biomass of the infaunal communities could be altered as an immediate effect of bottom trawling. ANOSIM results showed that trawling did not have immediate significant effect on the structure of the benthic assemblages, however, the wide variations noticed in the diversity at many stations indicated that there were remarkable changes on the benthic populations due to bottom trawling.

The availability of benthos at a region can be considered as an indicator of demersal fishery potential since they form an important food resource for crabs and fishes²⁸. High quantity of scavenging polychaetes were observed in the diet of fish obtained from the intensely trawled areas²⁹. Demersal fishing activities provide food for scavengers in the form of damaged animals which are left in the trawled / dredged track³⁰. This means that the bottom trawling had augmented the removal of benthic population indirectly by improving the feeding condition of certain fishes by enhancing the abundance of small opportunistic benthic species such as polychaetes in the heavily trawled areas and presumably lead to the dietary changes of fish in the benthic ecosystem as postulated by early workers^{31,32}. Intensive trawling might lead to changes in the benthic habitat resulting in the shift of fish communities³³. The results revealed

the short-term changes in macrobenthic community structure associated with bottom disturbance from bottom trawling. The ostensible variations observed in the infaunal population in the trawled areas demonstrate that incessant and prolonged bottom trawling activities in the inshore waters lead to the loss of biomass of infaunal organisms in the trawled grounds including changes in the habitat structure and biogeochemical exchanges between the sediment and water column affecting the suitability of the seabed as habitat for both adult and younger life stages of marine organisms. Considering the results obtained in the study, it is clear that bottom trawling alters seafloor habitat, reduces habitat complexity, may lead to increased predation on infaunal species and affect the total ecosystem productivity.

Acknowledgement

The financial assistance from Department of Ocean Development, New Delhi, is gratefully acknowledged.

References

- 1 Dayton P K, Thrush M T, Agardy M T & Hofman R J. Environmental effects of marine fishing, *Freshwater Ecosys.*, 5 (1995) 1-28.
- 2 Auster P J & Langton R W, The effects of fishing on fish habitat, in: Fish habitats: essential fish habitat and rehabilitation, edited by L R Benaka, (American Fisheries Society, Bethesda, M. D), 1999, pp. 150-187
- 3 De Groot S J, The impact of bottom trawling on benthic fauna of the North Sea, *Ocean Mang.*, 9(1984) 177-190.
- 4 Kaiser M J & Spencer B E, The effect of beam trawl disturbance on infaunal communities in different habitats, *J. Anim. Ecol.*, 65(1996) 348-358.
- 5 Prena J, Schwinghamer P, Rowell TW, Gordon Jr DC, Gilkinson K D, Vass W P & Mckeown D L, Experimental otter trawling on a sandy bottom ecosystem of the Grand Banks of Newfoundland: analysis of trawl bycatch and effects on epifaunal, *Mar. Ecol. Prog. Ser.*, 181(1999) 107-124.
- 6 Collie J S, Escanero G A, & Valentine P C, Effects of bottom fishing on the benthic megafauna of Georges Bank, *Mar. Ecol. Prog. Ser.*, 155(1997) 159-172.
- 7 Freese L, Auster P J, Heifetz J & Wing B L., Effects of trawling on sea floor habitat and associated invertebrate taxa in the Gulf of Alaska, *Mar. Ecol. Prog. Ser.*, 182 (1999) 119-126.
- 8 Kurup B M, Experiences from the seasonal closure of bottom trawling in Kerala (South India) on the exploited marine fisheries resource, in: *Proceedings of first international conference on fisheries, aquaculture and environment in the northwest Indian Ocean*, edited by S Goddard, H, Al-Oufi, J McIlwain & M Claereboudt, (Sultan Qaboos University, Muscat, Sultanate of Oman) 2001,pp. 98-106.
- 9 Holme N A. & A D MacIntyre, Methods for the study of marine benthos, (Blackwell Scientific Publications, Oxford) 1975, pp.334

- 10 Fauvel P, *The fauna of India including Pakistan, Ceylon, Burma and Malaya*, (Indian Press, Ltd, Allahabad) 1953, pp. 507
- 11 Day J H, A monograph on the Polychaeta of Southern Africa, (British Museum (Natural History) London) 1967, pp. 374.
- 12 Clarke K R & Warwick R M, Change in marine communities: an approach to statistical analysis and interpretation, 2nd edition. (Primer-E Ltd, Plymouth UK) 2001, pp.91
- 13 Clarke K R, Non-parametric multivariate analyses of changes in community structure, *Australian J. Ecol.*, 18 (1993) 117-143.
- 14 Shannon C E & Weaver W, The mathematical theory of communication. (University of Illinois Press Urbana) 1949, pp. 120.
- 15 Damodaran R, Studies on the benthos of the mud banks of the Kerala coast, *Bull Dept. Mar. Sc.i*, Univ. Cochin, 6 (1973) 1-126.
- 16 Harkantra S N, Studies on sublittoral macrobenthic fauna of the inner Swansea Bay, *Indian J. Mar. Sci.*, 11(1982), 75-78.
- 17 Rachor E, Changes in sublittoral zoobenthos in the German Bight with regard to eutrophication, *Netherlands J. Sea Res.*, 25(1990), 209-214.
- 18 Mohammed S Z, Observations on the benthic macrofauna of the soft sediment on western side of the Arabian Sea Gulf (ROPME se area) with respect to 1991 gulf war oil spill, *Indian J. Mar. Sci.*, 24 (1995) 147-152.
- 19 Harkantra S N, Rodrigues C L & Parulekar A H, Macrobenthos of the shelf off north eastern bay of Bengal, *Indian J. Mar. Sci.*, 11 (1982) 115-121.
- 20 Murugan A & Ayyakkannu K, Ecology of benthic macrofauna in Cuddalore–Uppanar backwater, southeast coast of India, *Indian J. Mar. Sci.*, 20(1991) 200-203.
- 21 Bergman M J N & Hup M, Direct effects of beam trawling on macrofauna in sandy sediment in the southern North Sea, *ICES J. Mar. Sci.*, 49(1992) 5-11.
- 22 Bergman M J N & van Santbrink J W, Mortality in megafaunal benthic populations caused by trawl fisheries on the Dutch continental shelf in the North Sea in 1994, *ICES J. Mar. Sci.*, 57(2000) 1321-1331.
- 23 Harkantra S N & Parulekar A H, Soft sediment dwelling

macro-invertebrates of Rajapur bay, central west coast of India, *Indian J. Mar. Sci.*, 23 (1994) 31-34.

- 24 Tuck I D, Hall S J, Robertson M R, Armstrong E & Basford D J, Effects of physical trawling disturbance in a previously unfished sheltered Scottish sea loch, *Mar. Ecol. Prog. Ser.*, 162(1998) 227-242.
- 25 Pranovi F, Raicevich S, Franceschini G, Farrace N G & Giovanardi O, "Rapido" trawling in the Northern Adriatic Sea: Effects on benthic communities in an experimental area, *ICES J. Mar. Sci.*, 57 (2000) 517-524.
- 26 Sanchez P, Demestre M, Ramon M & Kaiser M J, The impact of otter trawling on mud communities in the northwest Mediterranean, *ICES J. Mar. Sci.*, 57(2000) 1352-1359.
- 27 Ball B J, Fox G & Munday B W, Long and short-term consequences of a Nephrops trawl fishery on the benthos and environment of the Irish Sea, *ICES J. Mar. Sci.*, 57(2000) 1315-1320.
- 28 Varshney P K, Govindan K, Gaikwad U D & Desai B N, Macrobenthos Off Versova (Bombay), west coast of India, in relation to environmental conditions, *Indian J. Mar. Sci.*, 17(1988) 222-227.
- 29 Frid C L J & Hall S J, Inferring changes in North Sea benthos from fish stomach analysis, *Mar. Ecol. Prog. Ser.*, 184 (1999) 183-188.
- 30 Ramsay K, Kaiser M J & Hughes R N, The responses of benthic scavengers to fishing disturbance by towed gears in different habitats, *J. Exp. Mar. Biol. Ecol.*, 224 (1998) 73-89.
- 31 Rijnsdorp A D & Vingerhoed B, Feeding of plaice *Pleuronectes platessa* L. and sole *Solea solea* (L.) in relation to the effects of bottom trawling J. Sea Res., 45(2001) 219-229.
- 32 Kaiser M J & Spencer B E, Fish scavenging behaviour in recently trawled areas, *Mar. Ecol. Prog. Ser.*, 112(1994) 41-49.
- 33 Sainsbury K J, Campbell R A, Lindholm R & Whitelaw A W, Experimental management of an Australian multispecies fishery: examining the possibility of trawl induced habitat modification, in: *Global trends: Fisheries management*, edited by K Pikitch, D D Huppert & M P Sissenwine, (American Fish. Soc., Bethesda, Maryland) 1997, pp. 107-120.